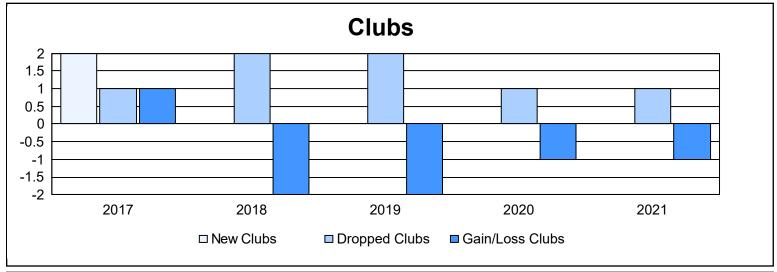
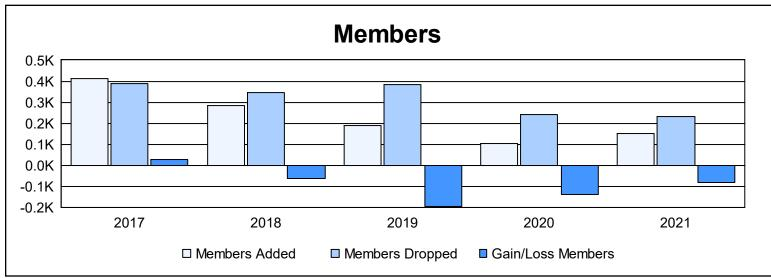
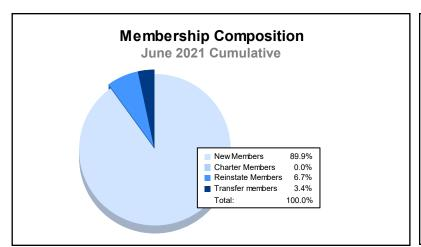
District 43 K

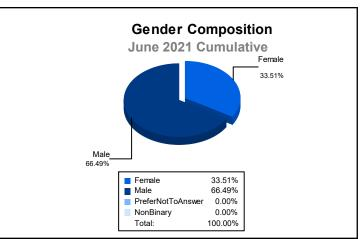
As of June 2021 Cumulative

Year	New Clubs	Dropped Clubs	Gain/ Loss Clubs	New Members	Charter Members	Reinstate Members	Transfer Members	Total Member Added	Total Members Dropped	Gain/ Loss Members
2016-2017	2	1	1	284	54	31	45	414	388	26
2017-2018	0	2	-2	248	4	17	14	283	345	-62
2018-2019	0	2	-2	179	0	1	8	188	382	-194
2019-2020	0	1	-1	91	1	8	3	103	243	-140
2020-2021	0	1	-1	134	0	10	5	149	232	-83
Average	0	1	-1	187	12	13	15	227	318	-91









MBR0065 Page 2 of 2 8/17/2021 9:41:55AM